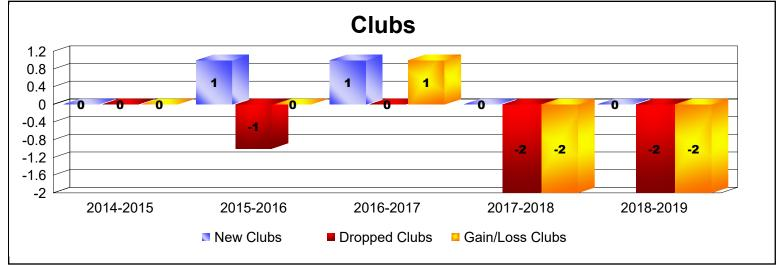
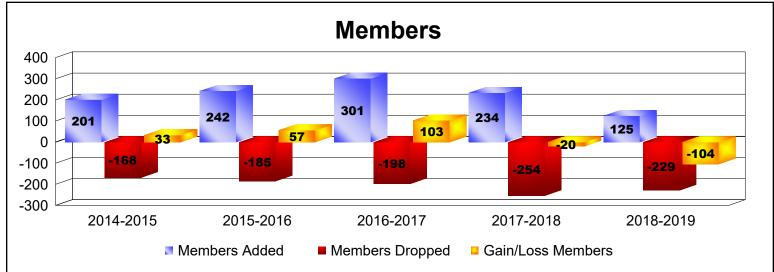
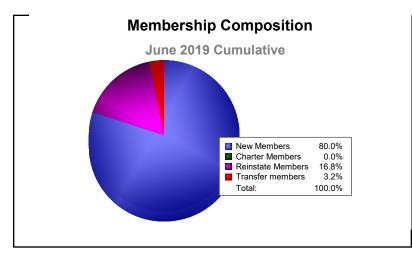
District LB 1

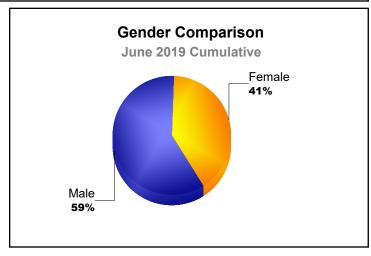
As of June 2019 Cumulative

Year	New Clubs	Dropped Clubs	Gain/ Loss Clubs	New Members	Charter Members	Reinstate Members	Transfer Members	Total Member Added	Total Members Dropped	Gain/ Loss Members
2014-2015	0	0	0	194	0	0	7	201	-168	33
2015-2016	1	-1	0	188	39	11	4	242	-185	57
2016-2017	1	0	1	246	35	12	8	301	-198	103
2017-2018	0	-2	-2	227	0	5	2	234	-254	-20
2018-2019	0	-2	-2	100	0	21	4	125	-229	-104
Average	0	-1	-1	191	15	10	5	221	-207	14









MBR0065 Page 1 of 1 10/23/2019 1:29:24PM